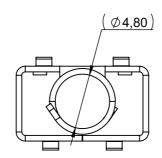
Before crimping 19,0 16,20 5,89 After Crimping 24,9 Yamaichi acts with all markings of the product exclusively on behalf of the customer as service provider and not as distributor. Yamaichi is not aware of the customer's end use/application. The customer indemnifies Yamaichi from any liability towards third parties in connection with the marking - with the exception of the legal exclusions of liability according to § 309 No. 7 BGB.

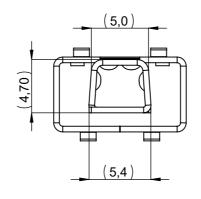
Specification See Customer-PS1873A02
Packaging See Customer-PI1873A02

## Shield after Crimping

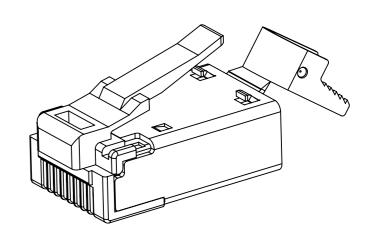
## Round Crimp



## Square Crimp



WEIGHT:



	Dimensions to be ed 100%.	CONFIDENTI				AL	stomer Drawing				
Critical Dimensions.			RoHS compliant acc. to directive 2011/65/EU  Specification/Drawing subject to alteration without prior notice								
<spc> Critical Dimensions. To determine Cmk &amp; Cpk.</spc>			The information contained in this drawing is the sole property of YAMAICHI ELECTRONICS DEUTSCHLAND GMBH. Any reproduction in part or whole without the written permission of YAMAICHI ELECTRONICS DEUTSCHLAND GMBH is prohibited.								
UNLESS OTHERWISE SPECIFIED: DIMENSIONS ARE IN MILLIMETERS  TOLERANCES: ISO 2768-1 m (mittel)  ORDER / ARTICLE NO. 82-00737		REVISION DESCRIPTION			ID	REV. DATE					
		002					22.12.2021				
		DO NOT SCALE DRAWING			Descrip	otion:	Y-Con RJ45 Stecker, 8 (8+0)				
				ID	DATE			ohne Stromkontakte, CAT6A			
	ANGLE PROJECTION:	CREATED		MOB	24.06.2015	Purcha	Y-CON-P806APCSC-A-T2468				
	FIDET	MODIFIED		M348	23.12.2021						
	FIRST		EASED	M189	11.01.2022	Drawin		REVISION			
							Cus	stomer-P1873A02 002			

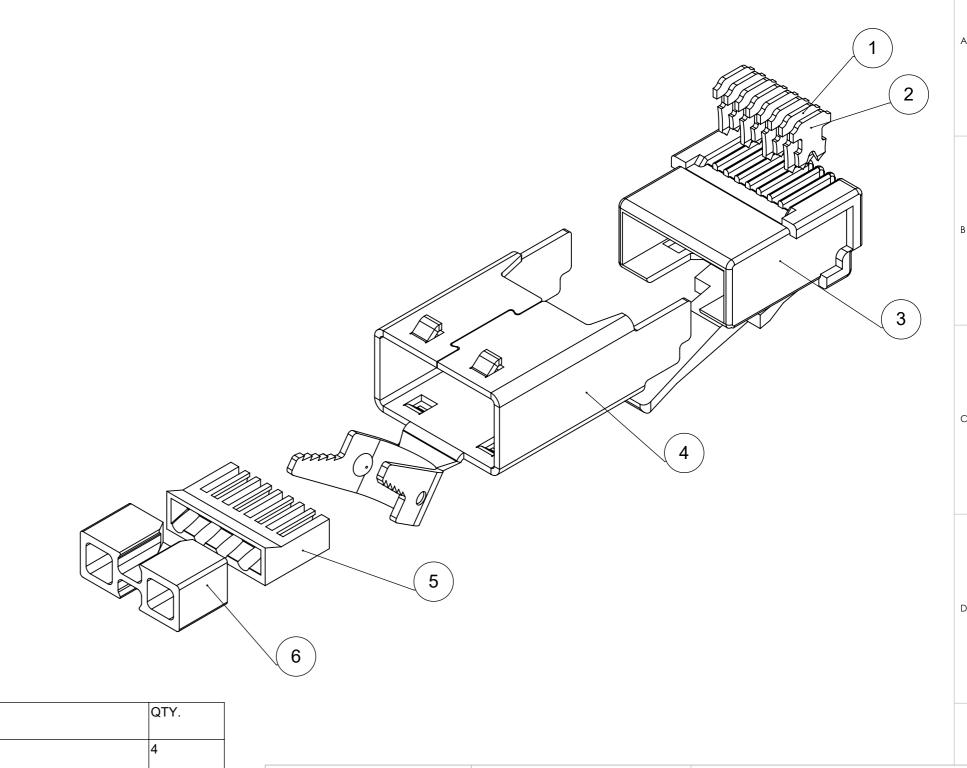
25.05.2023

SCALE: 3:1

SHEET 1 OF 2

DIN A3 - ASSEMBLY

SUBREV02 T123



ITEM NO.	PART NUMBER	Description	QTY.	
1	P1873P10	Y-CON-P886A_Long Contact	4	
2	P1873P11	Y-CON-P886A_Short Contact	4	
3	P1873P08	Y-CON-P886A_Housing	1	
4	P1873P09	Y-CON-P886A_Shield	1	
5	P1873P05	MG104C6B-11 (Insert)	1	
6	P1873P06	MGC6B (Sled)	1	

Yamaichi acts with all markings of the product exclusively on behalf of the customer as service provider and not as distributor. Yamaichi is not aware of the customer's end use/application. The customer indemnifies Yamaichi from any liability towards third parties in connection with the marking - with the exception of the legal exclusions of liability according to § 309 No. 7 BGB.

	Dimensions to be ed 100%.	CON	DENT	AL	Cı	<b>Customer Drawing</b>					
Critical	RoHS compliant acc. to directive 2011/65/EU					Specification/Drawing subject to alteration without prior notice.					
<spc> Critical Dimensions. To determine Cmk &amp; Cpk.</spc>		The information contained in this drawing is the sole property of YAMAICHI ELECTRONICS DEUTSCHLAND GMBH. Any reproduction in part or whole without the written permission of YAMAICHI ELECTRONICS DEUTSCHLAND GMBH is prohibited.									
UNLESS OTHERWISE SPECIFIED :		REVISION DESCRIPTION			ID	REV. DAT	E				
DIMENSIONS ARE IN M	ILLIMETERS							\ \/\ R	$\Lambda \wedge I$	-, ,,	
TOLERANCES:							ΛΑIL	М			
ISO 2768-1 m (mittel)							YAMAICHI ELECTRONICS				
								> Crcr	ILOI	バフ	
ORDER / ARTICLE NO. 82-00737		002		M348	22.12.202	1					
		DO NO	DRAWING	Description: Y-Con RJ45 Stecker, 8 (8+0)					))		
			ID	DATE			ohne S	Stromkontak	te, CÀT6	Á	
	ANGLE PROJECTION	CREATED	MOB	24.06.2015	Purcha						
	T ( FIDOT	MODIFIED	M348	23.12.2021		Y-	CON-P8	306APCSC- <i>A</i>	<b>\-</b> T2468		
	FIRST	RELEASED	M189	11.01.2022	Drawin	Drawing No.:					
					7	Cus	stomer	-P1873A	02	002	
WEIGHT:		SUBREV 02	T123	25.05.2023		SCALE:	3:1	SHEET 2 OF 2	DIN A3 - AS	SEMBLY	